

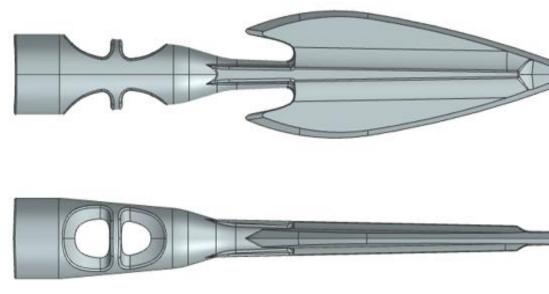
Abstract

Students were challenged to create an authentic African Spear Point by exploiting the steel casting manufacturing process. This challenge is presented by the Steel Founders' Society of America (SFSA) for thei annual Cast in Steel competition. Simulations of the liquid metal flow and finite element analysis on the spear point were conducted to ensure the design was valid. The students cast the final spear point design with a high-carbon steel recipe at the Trine University Foundry Then, the spear point was cleaned, heat treated, polished, and sharpened. The final spear point is 12 in. long, 3.25 in. at its widest point, and weighs 1.6 lbs. With the final product, testing was conducted to ensure the strength and durability of the material would be able to withstand the final performance evaluation at the competition. The team traveled to the 2023 Cast in Steel competition in Cleveland, OH, to compete against other schools in a series of tests to prove the worthiness of their spear.

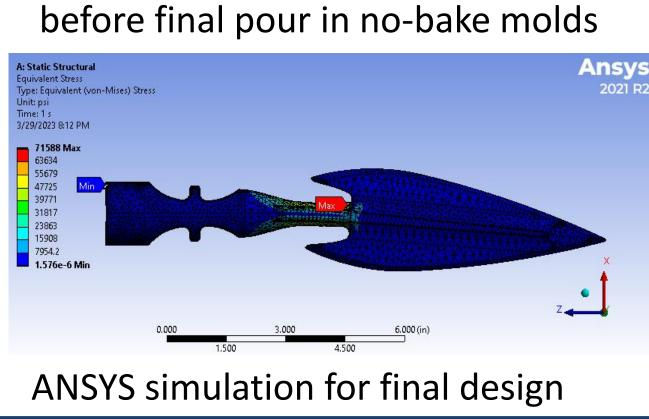
Design Solution

Final design verified and compared to previous iterations






CAD drawing of final design



Green sand molding used for iterations




MAGMA simulation for final design

Testing and Validation

Test 2 – Slicing:

- - was successful



conduit three times • If no deformation on any part of spear,

Spear was forcefully hit against steel

Test 1 – Strength and Durability:

test was successful



Cast in Steel

	Customer Needs and Requireme											
	Need	Requirement	Unit	Value								
e eir	1	Spear Point Weight	pounds	< 2.2								
eir	2	Spear Point Length	inches	< 20								
N	3	Rockwell C Hardness	HRC	40 – 50								
	4	Ultimate Tensile Strength	ksi	188 – 24								
ſУ.	5	Authentic African Spear Point	Pass/Fail	Contains all Parts (Figure Be								
	6	Casting Material	Pass/Fail	Steel All								
ıld	7	Industrial Partner	Pass/Fail	Steel Partner I								
n ts		Socket Shank Midrib		Body Blade								

Pouring



A set chemistry was melted in an induction furnace Molds were poured at a desired temperature for ideal filling

Processing



- Rough surface is ground smooth

Spear was swung into pipe insulation If pipe insulation was fully cut, test

Test 3 – Hardness:

- Rockwell B and C for final heattreated specimen
- If preset number was achieved, test was successful



Mechanical and Aerospace Engineering Matthew Burnell, Ashley Jeffirs, Juliana Kitzmann, Kali Pullin, and Adam Scheiner Advisors: Dr. John Liu and Dr. Darryl Webber

ents

- 243
- ts of a Spear elow) lloy
- Foundry

Material Selection



For the competition, high impact, strength, and toughness properties are important. The alloy was developed with this in mind. Molybdenum, chrome, and carbon improve strength and wear resistance. Nickel preserves toughness while strength increases. The rest improve the purity of the metal and toughness.

	Additives	Si	ΑΙ	Mn	Ni	C	Мо	Cr
Goal	wt%	0.25	0.02	0.85	0.2	0.8	0.2	0.85
Actual	wt%	0.15	0.06	0.379	0.185	0.6	0.188	0.92

Manufacturing

Blade edge is formed and sharpened on belt grinder

Heat Treatment



- Quenched to increase hardness
- Double-tempered to improve toughness

Finished Product

- Spear is polished with a buffing compound
- Polished and sharpened spear is attached to handle with ероху





Because of the effects of the additives on the steel characteristics, this concentration of alloying elements were added.



Acknowledgments