

2016-2017 ANNUAL REVIEW

CAREER ACADEMY SOUTH BEND HIGH SCHOOL

Evaluated By:

Lindsay Omlor, Director of Charter Schools and Emily Kleinschmidt, Assistant Director of Accountability

Education One, L.L.C.



TABLE OF CONTENTS	
Part I: Academic Performance Is the school's educational program successful?	3
Part II: Financial Review Is the organization in sound fiscal health?	7
Part III: Board Governance and Leadership Is the organization effective and well-run?	9
Part IV: School Climate Is the school providing appropriate conditions for student and staff success?	12
Part V: Next Steps Does the school or organization require interventions moving forward?	14

OVERVIEW

In order to ensure our schools are operating at the highest level possible, Education One conducts an Annual Review of each of its schools, specifically assessing the school's Academic, Finance and Governance capabilities. The Annual Review report is a compilation of three key components:

- 1) Document Review
- 2) Routine Site Visits
- 3) Survey Analysis

Evidence of these items is collected throughout the school year and indicators are reported to the school's Board of Directors in routine monthly meetings. Through continuous monitoring, Education One is able to identify trends in data overtime, and address key areas of concern/highlight key areas of success on a more frequent basis. While this process involves a significant time commitment, Education One believes that this high level of accountability, coupled with strong collaboration, will allow our schools to best meet the needs of the student populations they serve.

Annual Review reports are presented to key stakeholders, including but not limited to: the School Board Chair, School Leader, and EMO/Superintendent (*if applicable*). A final copy of each school's Annual Review report can be found on our website: www.education1.org



PART I: Academic Performance

The Annual Academic Performance Review gauges the academic success of schools in serving their target populations and closing the achievement gap. Part I of this review consists of ten indicators designed to measure how well a school's student population performs and grows on state standardized tests, attendance, and school-specific measures. All Sub-Indicators are noted in the school's Accountability Plan Performance Rubric.

Overall Rating	Year 1	Year 2	Year 3	Year 4	Year 5
	2015-16	2016-17	2017-18	2018-19	2019-20
	Meets Standard	Meets Standard			

Is the school's educational program successful?							
Performance Targets	Does not meet standard	The school presents concerns in a majority of the sub- indicators with no evidence of a credible plan to address the issues; or the school requires an Improvement Plan					
	Approaching standard	The school presents concerns in a minimal number of the sub- indicators and may or may not have a credible plan to address the issues					
	Meets standard	The school complies with and presents no concerns in the sub-indicators below					
	Exceeds standard	The school consistently and effectively complies with and presents no concerns in the sub-indicators below					

	Sub-indicators	Rating
	ISTEP+ Participation Rate	MS
	Attendance Rate	MS
	IDOE Accountability Grade	N/A *Due to Accountability Reset
	Legacy Data (ECA)	MS
Sub-Indicator Ratings	Value Added (NWEA)	ES
	Instruction	MS
	Graduation Rate	ES
	College Preparation	MS
	Post-Secondary Support	MS
	Comparison to Surrounding Schools	MS



ISTEP+ Participation Rate: ISTEP+ Participation rate calculations are used for state and federal reporting and accountability determinations. Education One requires an ISTEP+ participation rate of at least 95% in order to meet standard. Career Academy South Bend High School (CASB-HS) had an average participation rate of 98.7% for the 2016-17 school year, and thus, **Meets Standard** according to their Accountability Plan Performance Rubric.

Attendance Rate: Starting at the age of 7, students in Indiana are required to attend school regularly. Habitual truancy is defined by the Indiana Department of Education as 10 or more days absent from school, meaning students are required to attend school for 95% of the 180 days in the school year.

Career Academy South Bend High School has an aggregate attendance rate of 95%. Although there are a couple of grade levels that dip below the 95% standard, all grade levels are relatively close to achieving this metric. Career Academy South Bend High School receives Meets Standard according to their Accountability Plan Performance Rubric.

Grade Level Attendance Breakdown					
9 th Grade	95.0%	√			
10 th Grade	97.0%	√			
11 th Grade	94.1%	×			
12 th Grade	93.5%	×			
Overall Average	95%	√			

IDOE Accountability Grade: The Indiana State Board of Education awarded Career Academy South Bend High School (CASB-HS) an 'Accountability Baseline Reset' effective for the 2015-16 school year. Due to lack of data needed in the new, student-centered accountability system implemented the Indiana State Board of Education (SBOE) gave the school a null grade. Thus, the school receives a rating of **Not Applicable** on their Accountability Plan Performance Rubric.

A new, student-centered accountability system was implemented to calculate the letter grade given to each school. The framework includes three domains: performance, growth, and multiple measures. Each domain has its own indicators that make up the domains final score. The final scores are weighted accordingly to determine the final performance and growth category. For more information, including the history of Indiana's Student-Centered Accountability from the Indiana Department of Education, visit: http://www.doe.in.gov/accountability/indiana-student-centered-accountability

Legacy Data: Recognizing that not all students who enroll at CASB-HS begin their educational careers on grade level, Education One measures student proficiency in a multitude of ways. While a school's Accountability Grade, assigned by the Indiana Department of Education, does indicate student growth and proficiency, it fails to take into account how many years students have been enrolled at the school. Therefore, Education One measures student legacy data, based on students who have been enrolled at the school for two or more years. This allows more time for the school to reach a high level of student proficiency on standardized assessments.

Based on 2016-17 End of Course Assessment (ECA) data, 85.7% of students passed Algebra I, and 80% of students passed English 10. The school saw an increase from last year of 7.7% in Algebra I and 18% in English 10. Therefore the school receives **Meets Standard** according to their Accountability Plan Performance Rubric.

Value Added: Education One requires all of the schools in its portfolio to measure student progress multiple times through the school year, using a tool selected by each individual school. CASB-HS utilizes Northwest Evaluation Association (NWEA) to effectively measure student achievement at the beginning, middle, and end of the school year.



The charts below indicates the average performance in each grade level at CASB-HS, in comparison to the mean grade level norms, set by NWEA. While NWEA does measure student growth using a range which includes the standard deviation to account for dispersion, the norms in the tables below have a very straightforward interpretation. The columns marked "Grade Level Norms" are indicative of the "End of the Year" mean score in each grade level. The columns marked "Met Growth Target" indicate the expected rate of academic growth and whether or not grade level growth norms were met for the year.

NWEA Fall to Spring Comparison - Reading							
Grade Level	Mean RIT Score Fall	Mean RIT Score Spring	Fall to Spring Growth Target	Grade Level Norms	Met Growth Target		
9 th Grade	220.1	225.3	1.7	221.9	✓		
10 th Grade	218.9	223.3	.7	221.2	✓		
11 th Grade	224.6	228	N/A	222.3	✓		

NWEA Fall to Spring Comparison – Math						
Grade Level	Mean RIT Score Fall	Mean RIT Score Spring	Fall to Spring Growth Target	Grade Level Norms	Met Growth Target	
9 th Grade	226.4	237.4	3.1	233.4	✓	
10 th Grade	229.9	241.7	2.2	233.2	✓	
11 th Grade	231.3	245.8	N/A	235	✓	

NWEA Fall to Spring Comparison – Language Usage							
Grade Level Mean RIT Score Fall Spring Grade Level Met Growth Target Norms Target							
9 th Grade	218.5	224.4	2.0	220.4	✓		
10 th Grade	218.4	222.9	1.2	220.1	✓		
11 th Grade	221.9	228.9	N/A	222.1	✓		

On average, CASB-HS met the Grade Level Growth Norms in nine of the nine categories assessed, or 100%, according to NWEA. Therefore, the school receives **Exceeds Standard** according to their Accountability Plan Performance Rubric.

For more information on NWEA, visit their website at: https://www.nwea.org/

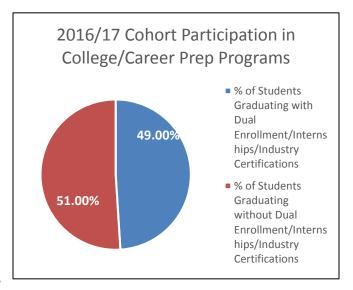
Instruction: High quality curriculum, coupled with highly effective teachers, ensure a student's academic success. Therefore, Education One evaluates each of the schools in our portfolio to measure the quality of the school's instructional practices. Does the school effectively implement its curriculum? Focus instruction on core learning objectives? Appropriately pace lessons to ensure high levels of rigor and challenge? Implement a variety of differentiated strategies to engage a wide range of student interests, abilities and learning needs? Provide students with timely feedback in order to help them improve their instructional practices? These items are measured through monthly school site visits, which include classroom walk-throughs and observations.

Based on the qualitative evidence collected throughout the 2016-17 school year, Career Academy South Bend High School receives a rating of <u>Meets Standard</u> according to their Accountability Plan Performance Rubric.



Graduation Rate (*Grade 9-12*): Across the state of Indiana, the Four Year Cohort Graduation Rate Trend shows the 89.1% of students graduated high school in 2015-16. While statewide data for 2016-17 has not yet been released, we can expect this number to be relatively similar to the rate for 2015-16, as Indiana's Graduation Rate has consistently ranged between 85-90% over the past five years. CASB-HS graduation rate for 2016-17 was 91.5%. Overall, the school **Exceeds Standard** according to their Accountability Plan Performance Rubric.

College Preparation: Education One believes that all students have the right to a high quality public education. Therefore, we require all of the schools in our portfolio to prepare students for college and/or career readiness. CASB-HS does this through providing students with opportunities to receive transcripted post-secondary credit, including dual enrollment credits, industry certifications, or to complete internships in their field of study. 49% of students in the 2016-17 four year graduation cohort met at least one of these criteria. Thus, CASB-HS Meets Standard according to their Accountability Plan Performance Rubric.



Post-Secondary Support: Education One recognizes

that the majority of students attending CASB-HS are choosing this school because of the emphasis placed on College and Career Readiness. The school has challenging coursework, including opportunities for students to take advanced placement courses, dual enrollment courses, participate in internship programs, and complete independent study programs. CASB-HS has the appropriate number of staff members to assist students in selecting the options that best meet their needs, and has worked diligently to build community partnerships in order to further promote student development. The school also meets or exceeds Indiana Core 40 graduation standard requirements. Thus, CASB-HS Meets Standard according to their Accountability Plan Performance Rubric.

Comparison to Surrounding Schools: CASB-HS out performed in both proficiency and growth compared to surrounding schools. Education One measures whether or not each of its schools outpace the schools that students would have been assigned to in terms of both proficiency and growth. Therefore, CASB-HS <u>Meets</u> **Standard** according to their Accountability Plan Performance Rubric



PART II: Financial Review

The Annual Financial Review gauges both short term financial health as well as long term financial sustainability, while accounting for key financial reporting requirements. Part II of this review consists of seven indicators designed to measure the overall financial viability of a school. All Sub-Indicators are noted in the school's Accountability Plan Performance Rubric.

Overall Rating	Year 1	Year 2	Year 3	Year 4	Year 5
	2015-16	2016-17	2017-18	2018-19	2019-20
	Meets Standard	Meets Standard			

Is the organization in sound fiscal health?								
	Does not meet standard	The school presents concerns in a majority of the sub- indicators with no evidence of a credible plan to address the issues						
Performance	Approaching standard	The school presents concerns in a minimal number of the sub- indicators and may or may not have a credible plan to address the issues						
Targets	Meets standard	The school complies with and presents no concerns in the sub-indicators below						
	Exceeds standard	The school consistently and effectively complies with and presents no concerns in the sub-indicators below						

	Sub-indicators	Rating
	Financial Management	DNMS
Sub-Indicator Ratings	Enrollment Variance	MS
	Current Ratio	MS
	Days Cash	MS
	Debt Default/Delinquency	MS
	Debt to Asset Ratio	MS
	Debt Service Coverage	MS



Financial Management: At the time of this report, Career Academy High School has not submitted a copy of the school's completed audit for Fiscal Year 2015/2016. Without this document, Education One is unable to determine whether CASB-HS shows any significant deficiencies or material weaknesses with the school's financial controls. Therefore, the school **does not meet standard** in this area.

The school also **does not meet standard** in regards to its financial reporting requirements for timely submission of quarterly financial statements. No quarterly financials for CASB-HS were submitted to Education One until May 2017 for the 2016-17 school year.

For these reasons, the school receives a rating of **Does Not Meet Standard** for the 2016-17 school year.

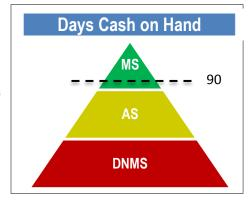
Enrollment Variance: Indiana calculates its state tuition support for schools two times per year. According to the Indiana Department of Education, CASB-HS had an enrollment count of 263 students as of September 2016 and an enrollment count of 266 students as of February 2017. This sub-indicator is calculated by averaging the number of students enrolled in the school on the February 2017 Count Day with the number of students enrolled at the time of the September 2016 Count Day. Therefore, the school had an average annual enrollment of 264.5 for the 2016-17 school year.

As a whole, CASB-Network had an average enrollment of 1,149.5 students enrolled throughout the school year, with a budgeted enrollment of 1,147. This equates to a positive enrollment variance of 100.2%. Therefore, CASB-Network receives a rating of **Meets Standard** for this indicator.

Current Ratio: With regard to its current ratio, the school's Board Chair, Lawrence Garatoni, submitted a written statement of assurance to Education One on August 11, 2015 that guarantees funds will be provided to cover any capital expenditures or operating deficits of the school through June 30, 2022. This commitment is binding for the Garatoni-Smith Family Foundation both during and after the tenure of Lawrence Garatoni as Board Chair. Based on this, the school's current assets (cash or other assets that can be accessed in the next 12 months) exceed its current liabilities (debt obligations due in the next 12 months) with a ratio of 1.10 or greater and, therefore, the school **Meets Standard** according to their Accountability Plan Performance Rubric.

Days Cash: Additionally, Education One also calculates days cash on hand as an important measure of a charter school's fiscal health. This metric indicates how many more days after June 30, 2016, the school would be able to operate. Noting the aforementioned written statement of assurance submitted by Lawrence Garatoni, Board Chair, CASB-HS receives a rating of **Meets Standard** according to their Accountability Plan Performance Rubric.

Debt Default/Delinquency: This metric is determined by both the auditors' comments in the audited financial statements and contact with the school's creditors. In the case of Career Academy South Bend



High School, neither its auditors nor its creditors provided any indication that the school had defaulted on its debt obligations. Based on the summary of these sub-indicator ratings, CASB-HS receives a rating of Meets_standard according to their Accountability Plan Performance Rubric.

Debt to Asset Ratio: The school <u>Meets Standard</u> for the debt to asset ratio sub-indicator, due to the aforementioned written statement of assurance, indicating the school's debt to asset ratio would be less than 9.0.

Debt Service Coverage: Lastly, the school <u>Meets Standard</u> for debt service coverage, based on the aforementioned written statement of assurance, which notes that the school has adequate net income to support its debt service through June 30, 2022.



PART III: Board Governance and Leadership

The Annual Governance and Leadership Review gauges the academic and operational leadership of schools. Part III of this review consists of three indicators designed to measure how well school administration and the school's Board of Directors comply with the terms of their charter agreement, applicable laws, and authorizer expectations. All Sub-Indicators are noted in the school's Accountability Plan Performance Rubric.

Overall Rating	Year 1	Year 2	Year 3	Year 4	Year 5
	2015-16	2016-17	2017-18	2018-19	2019-20
	Approaching Standard	Meets Standard			

Is the organization effective and well-run?				
Performance Targets	Does not meet standard	The school board/leadership team present concerns in a majority of the sub- indicators with no evidence of a credible plan to address the issues		
	Approaching standard	The school board/leadership team present concerns in a minimal number of the sub-indicators and may or may not have a credible plan to address the issues		
	Meets standard	The school board/leadership team comply with and present no concerns in the sub-indicators below		
	Exceeds standard	The school board/leadership team consistently and effectively comply with and present no concerns in the sub-indicators below		

	Sub-indicators	Rating
Sub-Indicator Ratings	Academic Leader Review	MS
	Governance	AS
	Charter Accountability Reporting Requirements	MS



Academic Leader Review: : Career Academy South High School is a part of the Career Academy South Bend Network (CASB-Network), which oversees three schools in South Bend. During the 2016-17 school year, the network delegated daily oversight obligations to Alex Hammel, Superintendent for all three schools, as well as to two School Leaders. The Superintendent, along with the School Leaders and supporting staff, support each of the three schools in areas such as curriculum and instruction, professional development, reporting, financial management, human resources, and technology. Members of the network leadership team all demonstrate sufficient academic and operational expertise.

During the 2016-17 school year, Lydia Jagger served as the School Leader of CASB-HS. As School Leader, she was primarily responsible for academic and instructional development, state and authorizer reporting requirements, special education oversight and student discipline. Ms. Jagger has experience teaching and leading within and outside the network, and has demonstrated strong academic outcomes for the students of CASB-HS. Through her leadership, the school has maintained stability in key administrative and teaching positions.

Ms. Jagger has continuously proven to be an excellent communicator, consistently providing information to and consulting with the schools' board of directors, Education One, and other key stakeholders. In addition, she attends all CASB-Network board meetings as well as monthly meetings with the Managing Director of Education One and bi-weekly meetings with the Assistant Director of Accountability. During these meetings, she provides detailed updates pertaining to student performance, student recruitment and retention, school initiatives and major events.

In her time as School Leader, Ms. Jagger has engaged her staff in a continuous process of improvement and has established clear systems and processes for addressing areas of deficiency in a timely manner. Under her leadership, CASB-HS has undergone drastic improvements, including maintaining a high attendance rate, a 12.9% average increase in ECA scores from the 2015-16 school year, and increasing the school's graduation rate to 91.5%. Ms. Jagger's academic expertise, high expectations for staff and strong organizational skills have allowed her to lead the implementation of effective strategies in response to data at every level.

Overall, due to the Principal's experience and demonstrated ability to achieve results, CASB-HS receives a <u>Meets</u> Standard for school leadership.

Governance: The Board of Directors for CASB-Network is active, experienced, and provides competent oversight

for the three schools, with a clear understanding of the mission and vision of the network. The board holds all of its meetings in compliance with Indiana's Open Door Law and adheres to the policies and procedures set forth in the by-laws and its charter.

The CASB-Network board is currently comprised of 9 members. The board recruits and selects members that are knowledgeable, including individuals with experience in finance, education, community engagement and business. These board members represent diverse skill sets, and act in the best interest of the school; demonstrating a clear understanding of and commitment to the mission of CASB-Network, to provide all students – regardless of past academic performance – with a rigorous education that prepares them for college and/or careers. However, the board lacks an individual with legal expertise, and could benefit from growing in this area.

During the 2016-17 school year, the board was very active in the community and worked to secure financial resources as well as additional





community partnerships to support expansion and the implementation of mission-aligned programs. The board also demonstrated effective interactions with the Superintendent, who was replaced in the 2016-17 school year, and both School Leaders that allowed for the success of the schools; including requesting and disseminating information in a timely manner, providing continuous and constructive feedback, engaging the school leader in school improvement plans and establishing clear objectives, priorities, and goals.

Regarding governance operations, board meetings were scheduled monthly, however, meetings were routinely cancelled or changed with little to no notice. From July 2016 to June 2017, the board had 12 opportunities to meet, but met only 7 times or 58%. However, when regularly scheduled board meetings did take place, the CASB-Network board typically met quorum, and maintained high levels of attendance, with very few directors absent at each meeting. Board meeting minutes were provided to Education One in a timely manner and included all necessary information as per Indiana's Open Door Law.

The Board Chair for the CASB-Network maintained consistent and transparent communication with Education One, leading to a positive and collaborative relationship between the two entities. However, often times decisions related to the school were made by the Board Chair without board consent. Therefore, the majority of board meetings throughout the year seemed to serve as informational sessions, rather than true governance sessions. Furthermore, multiple deadlines related to school financials, School Leader evaluations, etc. were not met during the school year, making it difficult to effectively evaluate the network in real time.

It is also worth noting that the CASB-Network board has yet to develop a system for assessing its own performance throughout the year, preventing the board from objectively measuring its directors as well as its effectiveness at the close of each school year.

The CASB-Network board has created a positive and collaborative working relationship with the network leadership team, and with Education One. However, due to the need for improved communication, the lack of a formalized self-evaluation tool for the board, regular adjustments to the board meeting schedule and need for additional board development, the Career Academy South Bend Network board receives a rating of Approaching Standard according to their Accountability Plan Performance Rubric.

Charter Accountability Reporting Requirements:

During the 2016-17 school year, CASB-HS School Leader, Ms. Jagger, was primarily responsible for submitting compliance documents to Education One. Documents such as employee spreadsheets, board meeting minutes, academic data, and quarterly reports were routinely submitted on-time. State reporting documents were also submitted in accordance with state law. CASB-HS maintained compliance with all material sections of its charter and submitted amendments as applicable. Ms. Jagger was consistently actively engaged in meetings with Education One and maintained sufficient communication with Education One between scheduled meetings. Thus, CASB-HS receives Meets Standard for compliance obligations.





PART IV: School Climate

The Annual School Climate Review gauges the culture of schools in meeting the needs of students, staff, and parents in order to ensure overall effectiveness. Part IV of this review consists of two indicators designed to measure how well a school is providing the appropriate conditions for stakeholder success. All Sub-Indicators are noted in the school's Accountability Plan Performance Rubric.

Overall Rating	Year 1	Year 2	Year 3	Year 4	Year 5
	2015-16	2016-17	2017-18	2018-19	2019-20
	Approaching Standard	Meets Standard			

Is the school providing appropriate conditions for student and staff success?			
Performance Targets	Does not meet standard	The school presents concerns in a majority of the sub- indicators with no evidence of a credible plan to address the issues	
	Approaching standard	The school presents concerns in a minimal number of the sub- indicators and may or may not have a credible plan to address the issues	
	Meets standard	The school complies with and presents no concerns in the sub-indicators below	
	Exceeds standard	The school consistently and effectively complies with and presents no concerns in the sub-indicators below	

	Sub-indicators	Rating
Sub-Indicator Ratings	School-wide Satisfaction	MS
	Survey Participation	N/A

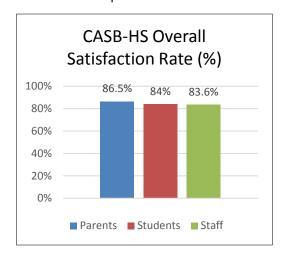


School-wide Satisfaction: In order to gauge school-wide satisfaction amongst stakeholders, including parents, students and staff, Education One requires all of the schools in its portfolio to administer an annual survey, created and analyzed by a third party provider. The survey measures overall satisfaction with the school, effectiveness of communication, safety of the school environment and student/staff/parent interactions.

The results of the third party survey, conducted during spring 2017, were generally positive. The survey indicated that CASB-HS was **meeting standard** regarding communication with parents, students, and staff, with 86.5% of parents, 84% of students, ad 83.6% of staff reporting overall satisfaction with the school.

Overall, Career Academy South Bend High School Meets
Standard according to their Accountability Plan Performance
Rubric.

Survey Participation: While survey participation is not a metric that is calculated in the Accountability Plan Performance Rubric, understanding the survey's population size as well as sample



size is valuable in determining the validity of the overall survey. A school's population size is the total number of people in the group you are trying to reach with your survey. The sample size is the number of completed responses the survey receives. Population size and sample size are listed for CASB-HS stakeholders in the table below.

CASB-HS Survey Participation				
Stakeholder Group	Population Size Total # of Possible Respondents	Sample Size # of Respondents	% of Survey Participation	
Parents*	189	87	46%	
Students**	446	387	86.7%	
Staff	72	68	94%	

*Please Note: The Parent group utilized the total number of families surveyed, rather than total number of individual parents

**Please Note: The student group includes students in grades 7-12

Overall, Education One is satisfied with the participation rate for students and staff, however, an increased participation rate for parents in future surveys conducted at CASB-HS is preferable. The school receives a rating of **Not Applicable** for this sub-indicator.



PART V: Next Steps

Does the school or organization require interventions moving forward?

Overall, 2016-17 was a commendable year for Career Academy South Bend High School, with significant gains made in regards to the school's graduation rate and value added.

At this time, no significant recommendations for school improvement are required, however, considerations for improvement in the following areas should be noted in the coming school year to ensure continued progress:

- Continued board development, including the addition of further highly qualified members to the board; the implementation of board self-assessment procedures; strengthened communication between the board and Education One; and maintaining a consistent and regularly scheduled board meeting calendar
- Improved processes and procedures to strengthen Special Education services, including clear and concise communication of services to families